

# Radio Frequency identification (RFID) for IOT automated toll tax systems (Fastag)

Soumyadip Mondal, Shivam Jana, Sundar Sen, Sumit Kumar Das, \*Dr. Malay K. Pandit, Asim K Jana

ECE Dept, Haldia Institute of Technology, Haldia, Pin 721 657, WB, India

Date of Submission: 01-05-2024

Date of Acceptance: 08-05-2024

**ABSTRACT:** The increasing need for efficient identification and tracking solutions across industries has fueled the adoption of Radio Frequency Identification (RFID). The abstract focuses on the imperative integration of Radio Frequency Identification (RFID) technology in toll tax systems. It delves into the necessity for RFID in optimizing toll collection processes, reducing congestion, and improving overall efficiency. The abstract underscores RFID's role in providing seamless, automated transactions, enhancing user experience, and contributing to a more transparent and accountable toll management system.

**Keywords:** RFID Tags, RFID Readers, Arduino Uno, Real-Time Monitoring, Traffic flow optimization, Toll Tax System, Automated Toll Collection, Authentication.

## I. INTRODUCTION

In the contemporary landscape of transportation and toll management, the integration of Radio Frequency Identification (RFID) technology has ushered in a paradigm shift, redefining the efficiency and convenience of toll collection systems. This innovative approach combines RFID tags affixed to vehicles with automated toll booths, creating a seamless and streamlined toll tax system. RFID, a wireless communication technology, enables quick and contactless identification, enhancing the overall toll collection process. This introduction delves into the transformative impact of RFID in revolutionizing toll management, offering benefits such as reduced wait times, improved traffic flow, and heightened accuracy. As we explore the components and functionalities of this RFID Automated Toll Tax System, a new era of efficient and user-friendly toll collection emerges, contributing to a smarter and more connected transportation infrastructure.

The features of an RFID-based toll tax system include:

\_\_\_\_\_

**Contactless Transactions:** RFID enables quick and contactless toll transactions, reducing wait times and improving traffic flow.

**RFID Tags:** Each vehicle is equipped with an RFID tag containing a unique identifier for seamless identification.

**Automated Toll Collection:** Toll booths equipped with RFID readers automate the toll collection process, eliminating the need for manual intervention.

**IoT Integration:** Integration with the Internet of Things (IoT) enables real-time data processing, monitoring, and management of toll transactions.

**User Account Management:** RFID tags are linked to user accounts or vehicle registrations, allowing for pre-loading of funds and automatic toll deductions.

Automatic Gate Operation: Valid RFID tags with sufficient funds trigger automatic opening of toll gates, providing a smooth passage for vehicles.

**Real-time Monitoring:** The system provides realtime monitoring of toll transactions, traffic patterns, and system performance.

**Notifications:** Users receive notifications (SMS, mobile app alerts) confirming toll transactions and updating their account balances.

**Data Logging and Reporting:** Comprehensive logging of toll transactions for record-keeping and reporting purposes, aiding in analysis and decision-making.

**Integration with Transportation Systems:** Seamless integration with existing transportation systems ensures interoperability and a holistic approach to traffic management.

**Reduced Congestion:** The quick and automated toll collection process contributes to reduced congestion at toll plazas, improving overall traffic flow.



**International Journal of Advances in Engineering and Management (IJAEM)** Volume 6, Issue 05 May 2024, pp: 81-86 www.ijaem.net ISSN: 2395-5252

**Emergency Vehicle Priority:** Emergency vehicles can be equipped with special RFID tags for priority passage through toll booths.

## II. RELATED WORK

In the RFID toll tax system, the integration of Arduino and other components orchestrates a seamless and automated toll collection process. As a vehicle equipped with an RFID tag [1-3] approaches the toll booth, the RFID reader communicates wirelessly with the Arduino Uno. The Arduino processes the data from the RFID reader, validating the tag's unique identifier. Subsequently, it interfaces with the central system or IoT platform, employing communication protocols such as UART or SPI.

The central system verifies the RFID tag (4,5] against a user database, confirming the availability of sufficient funds for toll payment. The Arduino, guided by its programming, triggers the deduction of the toll amount from the user's account. Simultaneously, the Arduino sends relevant transaction data to the central system for real-time monitoring and logging.

To control the toll gate, the Arduino Uno interfaces with a motor or servo mechanism. Upon successful verification and toll deduction, the Arduino sends a signal to the gate mechanism, prompting it to open automatically, allowing the vehicle to pass through without interruption.

Security measures, including encryption and authentication, are implemented through the Arduino to safeguard the communication between the RFID reader [6], Arduino Uno, and the central system. This collaborative operation ensures an efficient, secure, and user-friendly experience, reducing wait times and enhancing traffic flow at toll booths. The orchestrated integration of Arduino and associated components optimizes the functionality of the RFID toll tax system, offering a technologically advanced and streamlined solution for toll collection.

• USAGE OF FASTAG : Fastag, a device affixed to a vehicle's windshield containing an RFID chip, streamlines toll payments with remarkable efficiency. As vehicles equipped with Fastag approach toll booths, RFID readers seamlessly identify the Fastag, initiating communication with the linked account. In this automated process, toll amounts are swiftly deducted, and gates open automatically, mitigating the need for manual transactions reducing traffic congestion. and The widespread adoption of Fastag in RFID systems underscores its transformative impact on toll collection, offering a cashless, contactless, and expeditious solution for both authorities and road users. This technology not only modernizes toll payment methods but also enhances overall traffic management, exemplifying a paradigm shift towards a more efficient and technologically-driven transportation infrastructure.

### III. DESIGN OF OUR AUTOMATED TOLL TAX SYSTEM

The hardware design and utilization of an RFID toll tax system are integral to its effectiveness and efficiency in modernizing toll collection processes. At the core of the hardware design are RFID tags, which are securely affixed to each vehicle. These RFID tags consist of unique identifiers and communicate wirelessly with RFID readers strategically positioned at toll booths. The RFID readers, often equipped with antennas, capture the data transmitted by the RFID tags, initiating the toll transaction process shown in Fig 1..

A pivotal component of the system's hardware is the microcontroller, commonly an Arduino Uno, which serves as the central processing unit. The microcontroller interfaces with RFID readers, collecting and processing the tag data. It also communicates with the central system or an IoT platform through secure communication protocols like UART, SPI, or I2C. This facilitates the verification of RFID tag information against user accounts stored in the central system, confirming the availability of funds for toll payment.



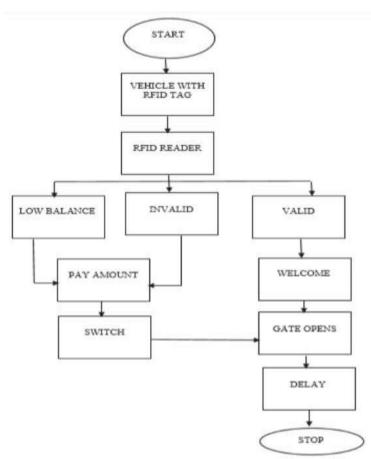


Fig 1 : Flow Diagram of RFID based Automted Toll Tax System

The toll gate mechanism, another crucial aspect of the hardware design (Fig 2), is controlled by the microcontroller. Upon successful verification and toll deduction, this mechanism opens automatically, allowing the vehicle to pass through the toll booth without interruption. Additionally, the system incorporates real-time monitoring features, using hardware components to capture and transmit data related to toll transactions, traffic patterns, and system performance.

In terms of utilization, the RFID toll tax system's hardware design streamlines toll collection by minimizing the need for manual interventions, reducing wait times, and enhancing overall traffic flow. The system is scalable, capable of handling increasing numbers of users and transactions over and it supports customization time. to accommodate various tolling structures and payment plans. The security features, including encryption and authentication protocols, ensure the integrity and confidentiality of user data, making the hardware design robust and resistant to unauthorized access.

In conclusion, the hardware design and utilization of the RFID toll tax system form a cohesive and sophisticated solution for modern toll collection. By leveraging RFID technology, microcontrollers, and secure communication protocols, the system optimizes efficiency, transparency, and security in the toll collection process, contributing to a more advanced and userfriendly transportation infrastructure.




Fig 2 : Our RFID based Pr\ototype of Automated Toll Tax System



3.1 Arduino Uno :



Fig 3 : Arduino board

The Arduino Uno is an open-source microcontroller (Fig 3) board based on the Microchip ATmega328P. The board is equipped with sets of digital and Analog input/output (I/O) pins that may be interfaced to various expansion boards (shields) and other circuits. The board has 14 digital I/O pins (six capable of PWM output), 6 Analog I/O pins, and is programmable with the IDE Arduino (Integrated Development Environment), via a type B USB cable.. The ATmega328 on the board comes pre-programmed with a bootloader that allows uploading new code to it without the use of an external hardware programmer. We have used Arduino nano in this project, which is a smaller version of Arduino uno.

#### 3.2 NodeMCU8266 :

NodeMCU is an open-source firmware and development kit that facilitates the easy integration of the ESP8266 Wi-Fi module. The ESP8266 itself (Fig 4) is a highly integrated chip that includes a full TCP/IP stack and a microcontroller. NodeMCU provides a Lua scripting environment, making it user-friendly for those familiar with scripting languages.



Fig 4 : NodeMCU board

The NodeMCU ESP8266 is a versatile and compact development board designed for Internet of Things (IoT) projects. At its core is the ESP8266 Wi-Fi module, which serves as a microcontroller with integrated Wi-Fi capabilities. The NodeMCU is programmed using the Arduino IDE, offering a familiar environment for developers. It features GPIO pins for digital and analog input/output, allowing the connection of various sensors, actuators, and other components. The onboard USB-to-Serial converter simplifies programming and communication with a computer. With its built-in Wi-Fi functionality, the NodeMCU enables seamless connectivity to the internet. making it ideal for IoT applications. Its ease of use, affordability, and versatility have contributed to its popularity among hobbyists and professionals alike, fostering the development of innovative and connected projects.

#### 3.3 RFID Tags :



Fig 5 : RFID module

RFID tags operate on the principle of wireless communication through radio frequency signals. Comprising an RFID chip and an antenna, these tags (Fig 5) can be either passive or active. In passive RFID systems, tags do not have an internal power source; instead, they draw power from the radio frequency signals emitted by an RFID reader. When a reader sends out a signal, it activates the passive RFID tag, enabling the RFID chip to modulate the energy and transmit data back to the reader via the antenna. This data typically includes a unique identifier stored in the RFID chip's memory. Active RFID tags, on the other hand, have their own power source, usually a battery, allowing them to transmit signals actively without relying on the reader's signal for power. RFID technology is widely utilized for tracking, identification, and data collection across various industries, offering an efficient and contactless means of information exchange.

IV. HARDWARE OPERATION OF AUTOMATED TOLL TAX SYSTEM The hardware operation of an RFID automated toll tax system involves a well-



International Journal of Advances in Engineering and Management (IJAEM) Volume 6, Issue 05 May 2024, pp: 81-86 www.ijaem.net ISSN: 2395-5252

coordinated interplay of essential components designed to streamline and optimize the toll collection process. At the core of the system are RFID tags affixed to vehicles, each embedded with a unique identifier. As a vehicle approaches the toll booth, strategically placed RFID readers communicate wirelessly with the RFID tags, activating the toll transaction process. The RFID readers capture (Fig 6) the unique identifiers, and the data is then processed by a central microcontroller, often an Arduino Uno. This microcontroller serves as the system's brain, interfacing with RFID readers, managing data, and orchestrating communication with the central system or Internet of Things (IoT) platform.

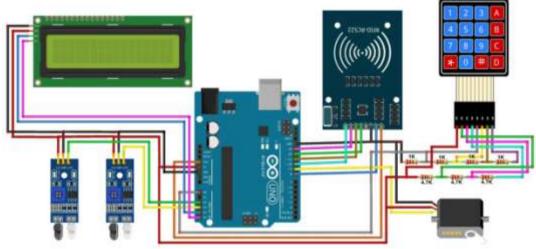


Fig 6: Circuit for RFID Based Toll Tax Collection System

Key hardware components, including digital input/output pins, analog input pins, voltage regulators, and communication interfaces, facilitate seamless connectivity and data exchange. The toll gate mechanism, controlled by the microcontroller, operates automatically upon successful verification and toll deduction. Security measures, implemented through encryption and authentication protocols, safeguard the communication channels between RFID components and the central system.

The real-time monitoring system, powered by hardware components, captures data related to toll transactions, traffic patterns, and system performance. This comprehensive data is logged for further analysis and reporting. The hardware operation also includes user notification systems, often employing LEDs or other indicators, to confirm successful toll transactions. Emergency vehicle priority systems, employing specialized RFID tags, can be integrated to prioritize the passage of emergency vehicles through toll booths.

In essence, the hardware operation of the RFID automated toll tax system ensures a smooth, efficient, and secure toll collection process. By leveraging RFID technology, microcontrollers, and a network of

interconnected hardware components, the system minimizes manual interventions, enhances traffic

flow, and provides a reliable and technologically advanced solution for toll management.

### V. OPTIMIZING TOLL MANAGEMENT: UNVEILING THE SUPERIORITY OF OUR RFID-BASED SOLUTION

Our RFID toll tax system excels through optimized toll management, leveraging cuttingedge RFID technology for efficient, secure transactions. Real-time monitoring, robust security measures, and a user-friendly interface distinguish our project. The emphasis on sustainability and adaptability positions it as a superior solution, ensuring streamlined toll collection and enhanced traffic management.

In congested traffic scenarios, our RFID toll tax system outshines competitors with swift and contactless transactions. Advanced RFID technology and real-time monitoring ensure seamless toll collection, minimizing delays. The system's adaptability and emergency vehicle priority further enhance efficiency, making it the superior choice for streamlined operations in crowded traffic conditions.

In emergency situations, our RFID toll tax system demonstrates unparalleled efficiency. The integration of emergency vehicle priority ensures



swift passage, expediting critical responses. Realtime monitoring enables instant data retrieval, aiding authorities. The system's adaptability and secure communication make it superior, providing a rapid and organized response during emergencies compared to conventional toll systems.

#### **VI CONCLUSION**

We have designed and developed a Novel RFID based automated toll tax system for corporate enterprises security gates. It is fast, accurate and relatively free from interference. It performs successfully even when multiple cars enter and depart gates at the same time.

#### REFERENCES

- [1]. "RFID Handbook: Applications, Technology, Security, and Privacy" by Klaus Finkenzeller, John Wiley and sons, 3<sup>rd</sup> Ed, 2010.
- [2]. Xiaoqiang Zhang and Manos Tentzeris, "Applications of Fast-Moving RFID Tags in High-speed Railway Systems", International Journal of Engineering Business Management, Vol. 3, No. 1 (2011), pp. 27 - 31.
- [3]. Levente Buttyán and István Vajda, "RFID Security and Privacy: Concepts, Protocols, and Architectures", IEEE Explore, DOI:<u>10.1007/978-0-387-76481-8\_3</u>, January 2009.
- [4]. C. Vong, P. Wong, "Application of RFID technology and maximum spanning tree algorithm", IEEE World Forum on IoT, Seoul (Korea), 6 March 2014.
- [5]. Peter Popovski, "Tree Protocols for RFID Tags with Generalized Arbitration Spaces", IEEE Explore, DOI: 10.1109/ISSSTA.2008.10, 2008.
- [6]. Ruisi Zhao, Yulu Yang, "A modified estimation scheme of EBT algorithm for RFID system", Third International Conference on Intelligent Control and Information Processing (ICICIP), 2012.